# Health and Wellbeing Ideas and tips on how to live well







2

This handbook has been put together by Solutions 4 Health in partnership with West Berkshire Council. It contains helpful information for adults, children and families on living a healthy and active lifestyle. To view this booklet online see: <u>www.westberks.gov.uk/public-health</u>

# Contents

Balanced eating	4
Healthy lifestyle on a budget	б
Portion sizes	
5 a day	
Fat	1 <sup>·</sup>
Sugar	14
Label reading	18
Snacking	19
Packed lunch	23
Takeaway swaps and eating out	25
Alcohol	21
Healthy weight	29
Physical activity: Adults	3'
Physical activity: Children	3
Mental health	38
5 ways to wellbeing	39
Screen and sedentary time	40
Sleep	4
Suicide prevention	42
Dementia	43
Apps	44
Useful contacts	4



# Balanced Eating

The Eatwell Guide shows that different amounts of each food group we should have to form a healthy balanced diet. We don't need to have all of the food groups at every single meal but should aim to achieve this balance over a whole day.

#### **Fruit and Vegetables**

High in vitamins, minerals and fibre, we should aim to get at least 5 portions of fruit and veg per day. Fresh, dried, frozen and tinned all count. However, we should limit fruit juice to just 1 150ml portion per day as it is high in sugar.



#### **Carbohydrates**

Carbs are our main source of energy and keep us full. Sources include potatoes, bread, rice, potatoes, pasta and other starchy foods. We should trv to choose brown / wholegrain versions which are higher in fibre.

#### **Protein**

This is an an essential building block which allows our bodies to grow, develop and repair. We should aim to eat 2-3 portions of protein a day from a variety of foods including; beans, pulses, fish, eggs and meats. Try to also eat 2 portions of fish per week, one of which is oily.

#### Dairy

contains protein and minerals such a calcium, vitamin D and B12, important for the health of our bones and teeth. We should aim to have 2 – 3 portions of dairy food each day. Sources include milk, yoghurt and cheese. Choose lower fat and lower sugar options.

#### **Oils and Spreads**

Unsaturated fats are healthier fats and include vegetable, rapeseed, olive and sunflower oils. Remember all types of fat are high in energy and should be eaten sparingly.

For more information see: www.nhs.uk/live-well/eat-well/ food-guidelines-and-foodlabels/the-eatwell-guide/





Source: Public Health England in association with the Welsh Government, Food Standards Scotland and the Food Standards Agency in Northern Ireland

Crown copyright 2016

# Healthy lifestyle on a budget

Following these top tips to eat well on a budget!

#### **Cook from scratch**

Making meals from scratch is cheaper and healthier than buying ready-made meals, which often have a lot of unnecessary sugar, salt and preservatives added.



#### **Buy own-brand goods**

The quality is generally the same as popular brands. The only real difference is the price.

#### **Buy frozen fruits and vegetables**

It's often cheaper to buy frozen fruits and vegetables. They contain the same nutrients as fresh ones, need no preparation and, if you can store them, they are often the cheapest way of adding vegetables to dishes.





#### Cut down the amount of meat bought

Use less meat in dishes by adding more vegetables and beans such as chickpeas, lentils or red kidney beans to add extra protein.

#### Buy and cook in bulk

Buying greater quantities of food is often cheaper. Buy larger amounts of staple foods such as pasta, rice and flour and store well. Cook bulk meals such as stews, soups and bolognaise, then freeze in portion sizes for a quick and healthy meal for when you are busy.

#### Plan your meals and stick to the list!

Shopping costs can get out of control quickly if you don't have a plan or shopping list. If you plan your meals across the week, you won't buy food that gets wasted.



#### Compare prices and know how much you can spend

There are lots of websites where you can compare the cost of food at different supermarkets – for example, <u>www.trolley.co.uk</u>

#### **Buy in Season**

Buying fruit and vegetables that are in season is much cheaper as they are readily available and have less distance to travel. Exotic fruits that are out of season, for example, and more expensive and not great for the environment because they have to travel from around the world.

For more info see: <u>www.nhs.uk/live-well/eat-well/how-to-eat-a-balanced-diet/</u> <u>eight-tips-for-healthy-eating/</u>



# Portion Size

Eating the right amount of food goes hand in hand with having a balanced diet, check out the helpful guide below!

**Me Size Portions** – we should aim to adjust portion sizes to each individual family member to ensure they have the correct amount; depending on the person's age, size and activity level. Using their hand acts as a great guide!



**Curl for Carbs....** This means we should have a handful of carbohydrate foods. Such as pasta, rice, cereal, bread and noodles.



#### Fist for Fruit....

A portion of fruit is the same size as our fist. Such as an apple, a small bunch of grapes or 2 satsumas.



#### Both for Broccoli....

A portion of vegetables is the same as our hands held together. Such as salad, carrots and broccoli.



#### Palm for Protein....

This means the size of protein foods should be the same as the palm of our hand. Such as chicken, fish, beef, tofu and beans.

Think of this all together as a meal. A handful

of wholemeal pasta, with a palm sized piece of chicken and both hands of broccoli with some chopped tomatoes and a handful of grapes for dessert. This would be a filling and nutritious meal.



# 5 a day

Fruits and vegetables are high in vitamins, minerals and fibre, we should aim to get at least 5 portions per day, making up 1/3 of our diet. Enjoy as a snack and with meals!

#### **Top Tips**

- Try steaming rather than boiling vegetables to preserve nutrients
- Add extra vegetables to meals such as bolognaise and stews
- Choose fruit canned in juice rather than syrup
- Limit dried fruit to 1 small handful per day
- Fruit juice is higher in sugar and lower in fibre than whole fruit, for children dilute 50:50 with water
- Make smoothies from frozen fruit and add vegetables such as spinach to cut down on sugar
- Save money by choosing fruit and vegetables that are in season

For more information visit: https://www.nhs.uk/live-well/eat-well/5-a-day/5-a-day-what-counts/

# What counts as one of your 5 a day for an adult?



## Jat

There is often lots of **confusion over which oil** is the healthiest, which should we cook with and how much we should have.





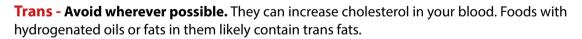
When thinking about fats, it is first important to understand that there are different types.

**Monounsaturated** - Have these in small amounts as they can help to **maintain healthy cholesterol** levels. Found in avocados, olives, olive oil, rapeseed oil, as well as in many nuts.



**Polyunsaturated** - Have these in small amounts; Polyunsaturated fats help to **maintain healthy cholesterol levels and provide essential fatty acids**. Found in oily fish, corn oil, sesame oil, soya oil, and some seeds.

**Saturated** - Eating too much saturated **fat increases the amount of cholesterol in your blood.** Found in processed and fatty meats like sausages, ham, burgers, hard cheeses, whole milk and cream. Butter, lard, ghee, suet, palm oil and coconut oil.





All fats contain the same amount of calories... Fat contains 9 kcal per gram. Therefore, 10g (2tsp) of fat = 90kcal

Fat contains higher levels of energy compared to any other nutrient.



# Healthy fats

# Jop tips on reducing fat intake



**Choose lean cuts** of meat and make sure you **trim any excess fat** and remove the skin from chicken and turkey.



Limit cakes, biscuits, fried and processed foods.



Instead of pouring oils straight from the bottle, use a spray oil or **measure out your oils with a teaspoon.** 



- 1 teaspoon of oil is enough to cook with.
- **Read food labels** to help you make choices that are lower in fat and opt to **grill, bake, steam, boil** or **poach** your foods.



- Use **semi-skimmed milk** rather than whole or condensed milk.
- Remember that many cheeses are high in saturated fat so keep your portions small - **matchbox sized.** Opt for strongly flavoured varieties and grate it to make a little go a long way.



For more info see: <a href="http://www.bhf.org.uk/informationsupport/support/healthy-living/healthy-eating/fats-explained">www.bhf.org.uk/informationsupport/support/healthy-living/healthy-eating/fats-explained</a>



### Sugar

It is well understood that as a nation we are eating too much sugar. But how much should we be having and how can we reduce our intake?

First of all, it's important to understand that there are different types of sugar.

**Free sugar** = the sugar **added to foods** by the manufacturer, cook or consumer, **plus sugars naturally present** in honey, syrups and unsweetened fruit juices and smoothies.

Naturally Occurring Sugar = sugars found naturally within milk and the sugars contained within the cellular structure of foods (particularly fruits and vegetables which have not been blended).

We should aim to **reduce the overall amount of sugar in our diets,** as having too much can cause tooth decay, weight gain and conditions such as type 2 diabetes long term.

Information around children and sugar: <u>www.nhs.uk/healthier-families/food-facts/sugar/</u>





# Top tips on reducing sugar

A good place to start is looking at drinks. Drinks are the highest contributor of sugar to children's and many adult's diets. Therefore, swapping fizzy drinks such as cola and flavoured milkshakes to water, no sugar soft drinks such as squash or milk is an easy change to make.

#### Swap juice for whole fruit and

**vegetables,** this way you will get all the fibre at the same time. Additionally, sugar within fruit and veggies is contained within the cells. This is less easily absorbable and will not count towards free sugar, as juices and smoothies do.

**Limit sweet treats** such as chocolate, cakes, sweets and pastries. These should be an **occasional treat** not part of our everyday diet.







Check the ingredients; food labels do not highlight free sugars, however look out for words such as cane/ brown sugar, honey, high fructose corn syrup, fructose, sucrose and glucose! Use traffic light labelling; compare foods such as cereal and yoghurts to find a lower sugar option.





Sugary Drinks



 $(\mathbf{T})$ 

Check out how much sugar is in these popular drinks.

Sweeteners contain no calories and have **not** been linked to cancer. Eating less sugar or no calorie sweeteners can be a useful alternative for people who want to reduce their sugar intake, while maintaining a sweet taste.





# Label Reading

Often food packaging and advertising can be misleading; making us think a food or drink is better for us than it really is. By looking at a food label you choose between products and keep a check on the amount of foods you're eating that are high in fat, salt and added sugars.

#### How to use the label reading card:

- 1. Locate the nutritional information on **the back of the packet**
- 2. Look at the per 100g column
- This step is **important** as the card will not work if you use the per portion column
- 4. Using sugar as an example
- 5. Find "Carbohydrates of which sugars"
- 6. Ensure you are looking at the amount per 100g
- 7. Check sugar amounts of traffic light card

**Red** means the food is high in something we should be trying to cut down on. Try to eat these foods as a treat & in smaller amounts.

**Amber** means the food is an OK choice most of the time and in the middle for that nutrient. Try to choose green where possible.

**Green** means the food is low in salt, saturated fat, fat or sugars. The more green lights, the healthier the choice!

Measures per 100g	Low healthier	Medium have sometimes	High cut down on	
Fat	3g or less	3.1g to 17.5g	More than 17.5g	
Saturates	1.5g or less	1.6g to 5.0g	More than 5.0g	
Sugar	5.0g or less	5.1g to 22.5g	More than 22.5g	
Salt	0.3g or less	0.4g to1.5g	More than 1.5g	

Cut out this handy label reading card and take it on your next trip to the supermarket!

# Snacking

# Snacking

The first thing many people do when they want to eat more healthily is stop snacking. However, snacks form an important part of a healthy and balanced diet, choosing the right ones is key! **Healthy Snacks:** 


Keep us full between meals Give us energy Control our hunger Source of nutrients

#### We should limit snacks that:

- Do not keep you full up so you will be hungry more quickly and are more likely to overeat
- Contain 'empty calories' as they provide no/ low levels of nutrients
- Contain high levels fat, salt and sugar

#### We should choose snacks which:

- Keep us full as they contain more fibre
- Are high in nutrients such as vitamins, minerals and fibre
- Are less processed
- Do not contain as much added sugar, fat, salt, preservatives

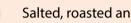




## Limit

#### Snacks such as:

Crisps and mini cheddars



- Salted, roasted and flavoured nuts
- Chocolate bars
- **Biscuits and snack bags**



X

X

X

- Cereal bars and processed fruit snacks
- Sausage rolls, scotch eggs and cocktail sausages + processed meat snacks



**Cheese strings** 



Ice cream and sugary yoghurts

njoy

#### Two nutritious snacks per day such as:



A small handful of plain nuts such as almonds, peanuts and cashews



Rice cakes spread thinly with peanut butter or oatcakes



Whole pieces or fruit or a small handful of dried fruit such as apricots, prunes and raisins



Homemade plain popcorn spiced with cinnamon or paprika



Cut up cucumber, pepper and carrots served with low fat hummus or yoghurt



Sugar free jelly served with fruit or natural low fat yoghurt

For children try to stick to no more than 2 snacks a day, no more than 100 calories each.

For more information see: www.nhs.uk/healthier-families



# Homemade Cereal Bars

#### Ingredients

150g of jumbo oats
2 medium, very ripe bananas
60g of melted butter or coconut oil
60g of raisins
60g of dried apricots or cranberries
80g of mixed seeds such as sunflower
seeds and pumpkin seeds

#### Let's get cooking

**1.** Preheat the oven to 200 degrees °C (fan 180 degrees °C, gas mark 6). Mix the oats, raisins, cranberries and seeds together in a bowl.

**2.** Pour in the melted butter or coconut oil and mix in thoroughly to make sure the oats are well coated.

**3.** On a separate plate, mash the bananas into a pulp with a fork, add to the oat mixture, and mix well. Spread the mixture into a 30x20cm tin and bake in the oven for 20-25 minutes. Once cooked, transfer to a wire rack to cool, then cut into six bars.

Top Tip!

These cereal bars are great as an occasional after school snack or treat. Add nuts and seeds for extra crunch.





# packed lunches

# Packed Lunches

Lunch contributes to around 1/3 of our intake, therefore it is important that it contains good sources of vitamins, minerals, carbohydrate, dairy, protein and fibre. Your child could be entitled to a Free School Meal. These lunches provide children and young people with a nutritionally balanced meal and can contribute to their 5 a day. To find out more, visit <u>www.westberks.gov.uk/article/36469/Apply-for-Free-School-Meals</u>

Packed lunches can often be higher in fat, sugar and salt and can contain more processed foods.

#### **Try including:**

- V Starchy foods these include bread, rice, potatoes and pasta
- 🔮 Protein foods including meat, fish, eggs, beans
- V A dairy item this could be cheese or a natural low fat yoghurt
- Vegetables or salad and a portion of fruit
- 🚺 Water

#### Try not to include:

- **Confectionery** such as sweets and chocolate
- 😢 Crisps and biscuits
- **COPROCESSED meat** products such as sausage rolls, scotch eggs and pork pies
- 🔇 Fizzy or sugary drinks



For more info: <u>www.nhs.uk/healthier-families/recipes/healthier-lunchboxes</u>



# Eating out and Jakeaways

Larger portion sizes and foods higher in fat, sugar and salt. Its no surprise that regular takeaways & meals out can lead to weight gain. **Check out the best options below!** 

Italian		Chinese		Indian	
Avoid Large and deep dish pizzas, pizzas with cheese stuff crust Triple cheese and pepperoni	<b>Choose</b> Small or medium pizza with a thin base Vegetable or lean meat toppings	Avoid Sweet and sour Crispy fried beef Battered pork/ chicken balls Special or egg	Choose Crab and corn soup Steamed dumplings, steamed vegetables and plain boiled rice	Avoid Creamy curries such a korma, passanda or masala Nann, bhajis, pakoras and poppadoms.	<b>Choose</b> Tandoori or madras with chicken, prawns or vegetables Plain rice & Chapatti
pizzas	Tomato- based pasta	fried rice Frawn toast and spring rolls Steamed fish, chicken and chop suey Szechuan prawns	Burgers & Kebabs		
Creamy pasta sauces such a carbonara Garlic bread	sauces such as Pomodoro or Arrabiata Bruschetta		chicken and chop suey Szechuan	Avoid Doner kebab Added cheese & mayonnaise	<b>Choose</b> Shish kebab with pitta bread and salad
For more info se	ee: www.nhs.uk/ch	ange4life/food-fa	acts/healthier-	Thin-cut chips Chicken or fish	Grilled burgers made from lean fish, beef or

deep fried in batter

chicken

For more info see: <u>www.nhs.uk/change4life/food-facts/healthier-</u> takeaways-and-ready-meals

# Chicken Korma

#### Ingredients

2 tsp vegetable oil 500g skinless, boneless uncooked chicken breasts, chopped 1 large onion, chopped 1 apple, cored and chopped 2 cloves of garlic, crushed 2 tbsp korma curry paste 400ml reduced-salt vegetable or chicken stock 25g sultanas or raisins 25g chopped ready-to-eat apricots 300g easy-cook long grain brown rice 1 tbsp cornflour 1 banana, sliced 4 tbsp low-fat, lower-sugar plain yoghurt 1 tbsp fresh coriander, chopped (to garnish)

1 pinch ground black pepper

#### Let's get cooking

1. Heat the vegetable oil in a large saucepan. Add the chicken, onion, apple and garlic, and cook for 2-3 minutes, stirring often. Add the curry paste and cook for a few seconds, stirring. Make a vegetarian version by using a 300g pack of vegetarian chicken-style pieces or try using 320g marinated tofu pieces, and make sure that vegetable stock is used.

**2.** Add the stock, raisins or sultanas and apricots. Bring to the boil, then reduce the heat and simmer, partially covered, for 35 minutes. Add a little more stock or water, if necessary.

**3.** Brown rice takes 30-35 minutes to cook, so put it in plenty of simmering water.

4. Just before serving, blend the cornflour with 2 tbsp cold water and add to the curry, stirring until thickened. Slice in the banana, cooking gently for another few moments. Check the seasoning, adding pepper, if needed.

**5.** Serve, topping each portion with 1 tbsp yoghurt and accompanied with the rice. Garnish with coriander, if using.



# Alcohol

Alcohol is very high in empty calories and can lead to us eating foods high in fat, sugar and salt when we drink it. Check out the amount of alcohol and calories in your favourite drink below and our tips on how to reduce your intake!



- Alternate between alcoholic and non-alcoholic drinks throughout the night, not only will this save you money but you will cut your calorie intake in half and help reduce the risk of intoxication (getting drunk quickly).
- Dilute alcoholic drinks such as wine and beer with low calorie mixers to make a spritzer or shandy.
- Try a lower calorie alcohol, spirits such as vodka are lower in calories than beer and wine.
- Remember alcohol can stimulate your appetite and makes you less likely to make healthy food choices. Avoid the kebab shop on the walk home by preparing a healthy snack before you go out, this will also help to stop you feeling drunk quickly.

and women are encouraged to consume no more than 2 - 3 units

per day or 14 units per

week and should aim to have 2 alcohol free

days each week



# Healthy Weight

Find out more about Body Mass Index (BMI), what is it and what does your result mean?

#### What is BMI?

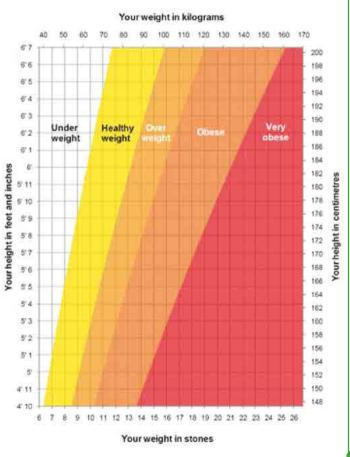
**Adults:** BMI is a measure that uses your height and weight to work out if your weight is healthy.

**For children and young people aged 2 to 17:** The BMI calculation takes into account age and gender as well as height and weight.

#### How can I work out my BMI?

For both adults and children: You can use the NHS choices BMI calculator online at: https://www.nhs.uk/live-well/healthy-weight/ bmi-calculator/

Or if you are an adult: use the chart on the right.



#### **Adults BMI Chart**

#### What does the result mean?

#### For Adults:

BMI Range	What does this mean?
Below 18.5	You are in the underweight range
18.5 – 24.9	You are in the healthy weight range
25 – 29.9	You are in the overweight range
30+	You are in the obese range



#### **Accuracy of BMI**

For the general public BMI is considered to be accurate measure of healthy weight status. BMI takes into account natural variations in body shape, giving a healthy weight range for a particular height.

As well as measuring your BMI, healthcare professionals may take other factors into account when assessing if you're a healthy weight. Muscle is much denser than fat, so very muscular people, such as heavyweight boxers, weight trainers and athletes, may be a healthy weight even though their BMI is classed as obese.

Your ethnic group can also affect your risk of some health conditions. For example, adults of Asian origin may have a higher risk of health problems at BMI levels over 25 kg/m2.

You should not use BMI as a measure if you're pregnant. Get advice from your midwife or GP if you're concerned about your weight.

# Physical Activity for adults

There are a range of health and social benefits associated with physical activity, however the vast majority of people are not active enough!

Find an activity that you enjoy doing and make it part of your normal, everyday life.

This way you are much more likely to stay active long term which is key to living a healthy lifestyle and reducing your risk of obesity, poor mobility and various diseases.


Walk as much as you can.

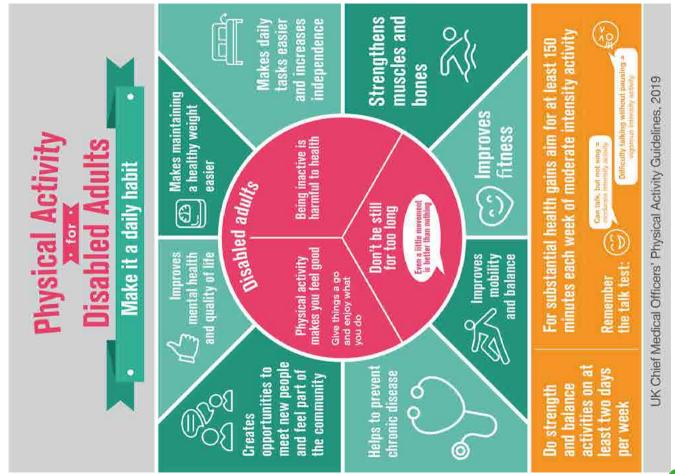
For more info on activities within West Berkshire see:

www.westberks.gov.uk/ physical-activity











# Physical activity



# Physical Activity for Children

Children aged over 5 should be physically active for **at least 60 minutes** each day!



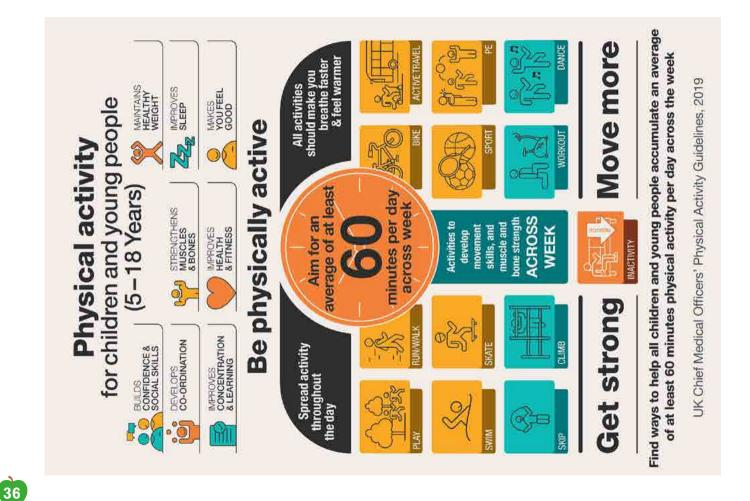
#### Top Tips to Increase exercise as a family:

- Try new activities that you can do as a family, swimming can be great fun for everyone
- Remember children do not always do as much exercise at school as what we think they do
- Make the most of the great outdoors going for a walk or a trip to the park
- Set by example and try to be a role model for your family
- Swap screen time for active time

#### **Active travel**

- Travel as much as you can in an active way, this can contribute to children's physical activity goal of 60 minutes per day.
- This includes walking, cycling or scooting to school or to the shops
- If you have to drive, simply park further away and walk the last part. You'll avoid traffic and burn energy at the same time
- Stand on the train or bus, take the stairs and walk up escalators
- Try to move around every 20 minutes and reduce the amount of time spent sitting down
- Getting children active when they are young, encourages good activity patterns and habits later in childhood

www.westberks.gov.uk/schooltravel



# make the most of the great outdoors

## Mental Health

We all have mental health and every year 1 in 4 people are thought to experience mental health difficulties. It is good to understand how we can seek help for ourselves and others if experiencing mental health difficulties.

### Anxiety

Anxiety is a common but unpleasant feeling many of us will experience throughout our lives. People can experience anxiety about a range of things such as meeting new people and big life events such as moving house. While anxiety is a normal emotion, sometimes it can reach a level where it has a significant impact on a person's everyday life and may mean that they are not able to do or enjoy the things they want or need to do.

### Depression

It is not unusual for someone to feel low, sad or tearful sometimes, especially when something particularly upsetting has happened. Depression is a mental illness that makes a person feel sad or unable to enjoy life for a sustained period of time.

## Support for anyone needing support with their mental health

Contact your GP if you have noticed the changes in the way you are thinking or feeling over the past few weeks or months that concern you or cause distress (e.g. loss of appetite, feeling low or anxious, thinking negative thoughts about yourself, irritability, trouble sleeping, finding it hard to concentrate).

### **Other mental illnesses**

While anxiety disorders and depression are two of the most common types of mental health problems that people experience there are also many others, for example OCD, eating disorders and bipolar. Mental illnesses can be short term illnesses or can persist throughout a person's life. But, with the right treatment and support, people with mental health illnesses can live full and satisfying lives.

### The Emotional Health Academy (EHA) Support Service

We offer specific services directly to parents in and around West Berkshire to support their child or young person with their emotional needs. We carry out emotional health assessments and deliver evidenced based, low intensity talking therapies. Support is tailored to the needs of the individual and is offered where they feel comfortable and safe.

www.westberks.gov.uk/emotional-health-academy

For information and access to local services for mental health support download our mental health guide to local services <u>www.westberks.gov.uk/general-health-wellbeing-resources</u>

38

## 5 Ways to Wellbeing



Evidence suggests there are five actions we can all take every day to improve our mental wellbeing. Give them a try, you may feel happier, more positive and able to get the most from life!



Connect with the people around you: your family, friends, colleagues and neighbours. Spend time developing these relationships.

You don't have to go to the gym. Take a walk, go cycling or play a game of football. Find an activity that you enjoy and make it a part of your life.

Learning new skills can give you a sense of achievement and a new confidence. So why not sign up for that cooking course, start learning to play a musical instrument, or figure out how to fix your bike?

Even the smallest act can count, whether it's a smile, a thank you or a kind word. Volunteering can improve your mental wellbeing and help you build new social networks.



Be more aware of the present moment, including your thoughts, feelings, your body and the world around you. Some people call this awareness "mindfulness". It can positively change the way you feel about life and how you approach challenges.

For more tips on how to improve your mental health and wellbeing visit: www.nhs.uk/every-mind-matters

www.westberks.gov.uk/five-ways-to-wellbeing

## Screen & Sedentary Jime

The Royal College of Paediatrics and Child Health suggests that screentime limits in families should be negotiated based on the needs of each individual child and would recommend that everyone avoid screens an hour before bed.



### UK Chief Medical Officers' advice for parents and carers on Children and Young People's screen and social media use

Technology can be a wonderful thing but too much time sitting down or using mobile devices can get in the way of important, healthy activities. Here are some tips for balancing screen use with healthy living.

### **Sleep matters**

Getting enough, good quality sleep is very important. Leave phones outside the bedroom when it is bedtime.



### **Sharing sensibly**

Talk about sharing photos and information online and how photos and words are sometimes manipulated. Parents and carers should never assume that children are happy for their photos to be shared. For everyone – when in doubt, don't upload!



### **Education matters**

Make sure you and your children are aware of, and abide by, their school's policy on screen time,

### Safety when out and about

Advise children to put their screens away while crossing the road or doing an activity that needs their full attention.

### Family time together

Screen-free meal limes are a good idea – you can enjoy face-to-face conversation, with adults giving their full attention to children.



### Keep moving!

Everyone should take a break after a couple of hours sitting or lying down using a screen. It's good to get up and move about a bit. #sillessmavemore

# 204

### **Talking helps**

Talk with children about using screens and what they are watching. A change in behaviour can be a sign they are distressed – make sure they know they can always speak to you or another responsible adult if they feet uncomfortable with screen or social media use.

### Use helpful phone features

Some devices and platforms have special features – try using these features to keep track of how much time you (and with their permission, your children) spend tooking at screens or on social media.







Sleep

Sleep is incredibly important and should be seen as the foundation for a healthy lifestyle. Research shows that poor sleep can lead to poor diet, stress, anxiety or low mood. 1 in 3 people struggle with a sleep disorder at some point in their life and below are some good tips to help make sure you are getting the sleep you need.

• Wind down before you sleep, relaxing and preparing to sleep around 90 minutes before you go to bed. This may include writing down any stresses for the day in a journal or meditating.

• Try to make sure your bedroom is a sleep friendly environment. Dark, cool (around 19 degrees) and comfortable.


• Avoid caffeine at least four hours before bed. Not only can it effect falling to sleep but also the quality of your sleep too.

• Keep yourself physically active during the day and don't over indulge in food or alcohol before bed.

## But how much sleep should we be getting?

If you have been struggling to get to sleep or stay asleep or struggling with severe tiredness for more than 3 weeks you may have a sleep disorder. Contact your gp to request a referral to a sleep clinic

sleepcouncil.org.uk



For more information on sleep check out <u>www.nhs.uk/live-well/sleep-and-tiredness</u>

## Suicide Prevention

# Help prevent a suicide

### Suicidal feelings could include:

Believing death is your only option, feeling helpless and worthless, feeling that things won't get better, feeling overwhelmed and unable to cope, feeling undecided about whether you want to live or die.

### Things that might drive someone to think about suicide : Warning signs problems physical or It can be verv having no sexual abuse difficult to recognise or other purpose emotional when someone is being made trauma intending to take redundant their own life. lona People can become experiencing term bereavement skilled at hiding physical or loss illness

- their thoughts
- and feelings.

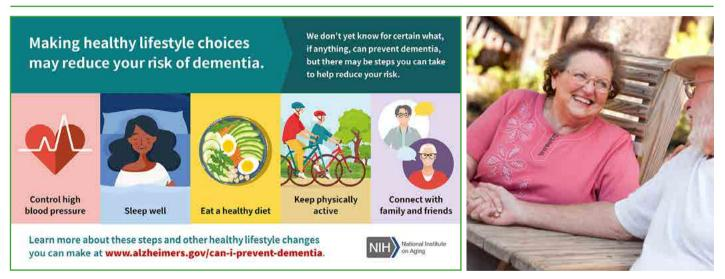
### Isolation or loneliness

- Tiredness and loss of energy
- Disrupted sleep, sleeping badly and waking early Irritability
- Addictive or dangerous behaviour Losing interest in work, sex, food or
- anything else that's usually enjoyable Weight loss or gain
- Giving away possessions
- Someone taking less care of themselves, for example eating badly or not caring what they look like
- A marked change of behaviour someone may appear to be calm and at peace for the first time or, more usually, may be withdrawn and have difficulty communicating.

if someone is in crisis or has attempted suicide: if its an emergency call 999 straight away and ask for an ambulance. Ring the Mental Health Crisis Team if you need urgent help, but its not an emergency on 0300 365 0300. Please visit this webpage for more information: www.westberks.gov.uk/article/41525/Suicide-Prevention

## Dementia

Dementia is a progressive condition that affects memory, thinking and behaviour. Below are some of the things that we can do that may reduce the risk of dementia.



### You can find more information here:

Alzheimer's Society Dementia Support Line 0333 150 3456 www.alzheimers.org.uk

Dementia UK Helpline 0800 888 6678 www.dementiauk.org

Reducing your risk of dementia - Alzheimer's Research UK https://tinyurl.com/38cyvnx8

www.westberks.gov.uk/article/38994/Supporting-People-with-Dementia

https://dementiafriendlywestberkshire.co.uk/



Apps

Check out these great, **FREE** apps to help you and your family live a healthy and active lifestyle.



### My Fitness Pal A great app for adults to keep track of your



food intake, simply scan the bardcode or look up the item in the app and it will log the calories and nutrients in your own personal food diary. Great for motivation, losing weight and keeping track of your food and activity level!

### Sleepio



Sleepio is an evidence-based online sleep improvement programme for adults. Over six weeks you will learn tools and techniques based on cognitive behaviour therapy to help you fall asleep faster and stay asleep through the night. www. sleepio.com/nhs hello@sleepio.com

### **Sugar Smart**



Get sugar smart with this new app from Change4Life! Simply scan the barcode of different foods and drinks to see how many cubes of sugar they contain. Use at home or in the supermarket, this app will help you to make healthier choices and cut down your sugar intake.



Better Health Better Health has a variety of apps to help you be healthier. Apps include drink free days, guite smoking and couch to 5k

### **Easy Meals**



Easy meals is filled with over a 150 easy, healthy recipes, detailing calories, ingredients and the methods to make them. With great ideas for breakfasts, lunch, dinner and puddings and the ability to save and send your favourite recipe at the touch of a button.

### Active 10



Healthy changes start with little changes. Whether you want to lose weight, get more active or improve your mood, Better Health and Active 10 will be here to support you reach your health goals.

### Weight Loss

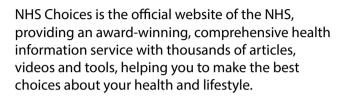
Veinh



Follow 12 informative weekly NHS guides to help you towards maintaining a balanced diet, and use the daily diary to monitor what you're eating and keep to a recommended calorie target.

**Useful** Contacts

Websites that you may find helpful.



### <u>www.nhs.uk</u>



NHS

choices

Whether you want to lose weight, drink less alcohol, get active or quit smoking, you have access to lots of free tools and support through Better Health.

## www.nhs.uk/better-health/



Would you or your family like to be healthier and happier? Would you like loads of ideas, recipes and games to help you do this? Then you already know why you should join Change4Life.

www.nhs.uk/healthier-families/









### www.diabetes.org.uk



## Useful Contacts

Websites that you may find helpful.



	Name	What is it?	Website	Phone/ email
Emotional Health Academy	Emotional Health Academy	The Emotional Health Academy (EHA) IS West Berkshire's early emotional health service for children and young people. Opened in 2016, it works alongside services in the public and voluntary sector, including GPs and schools, to strengthen wellbeing and resilience in children, young people and families.	www.westberks.gov.uk/emotional- health-academy	Emotional.Health.Triage@ westberks.gov.uk 01635 519018
smokefreelife Berkshire	Smoke Free Life Berkshire	A free 12 week stop smoking programme offering free NRT and behavioural support.	www.smokefreelifeberkshire.com	info@smokefreelifeberkshire.com 0800 622 6360
Berkshire	West Berkshire Public Health and Wellbeing	The Public Health & Wellbeing Service - committed to improving the health and wellbeing of the population across the district.	www.westberks.gov.uk/public- health	publichealthandwellbeing@ westberks.gov.uk 01635 519973
<b>Run</b> Tagelher	Activity for Health Referral Programme	A programme of exercise, available on referral by your GP, at Legacy Leisure Centres	www.leisurecentre.com www.westberks.gov.uk/physical- activity	01635 31199
	Activity for Health Referral Programme	If you're new to running, or just out of practice, there are a number of running groups especially for beginners in West Berkshire to help you get off on the right foot.	www.westberks.gov.uk/run- together	01635 519679
CRANNERS WELLBEING WALKS wert Bertshin	Wellbeing Walks	Free regular, led, health walks ranging from 30 - 90 minutes	www.westberks.gov.uk/ article/40876/Wellbeing-Walks- formerly-Walking-for-Health	01635 503437
v-i-a	Via	Worried about your own or someone else's alcohol or drug use? We offer free and confidential advice, support and treatment for people in West Berkshire.	<u>viaorg.uk</u>	0300 303 4554





### West Berkshire Public Health and Wellbeing 01635 503437 publichealthandwellbeing@westberks.gov.uk westberks.gov.uk/public-health

www.facebook.com/WBCpublichealth @WestBerksPH



WBC/PH/VA/0724

